

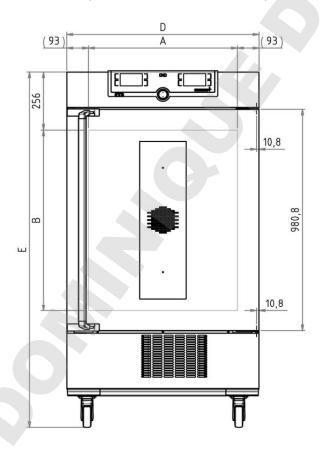
Climate Chamber

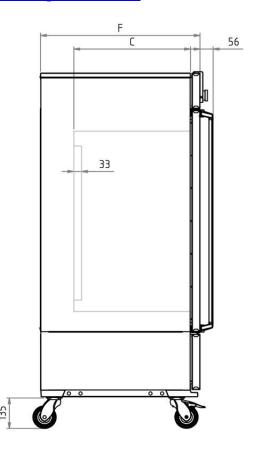
ICH260eco

Unparalleled homogeneity of temperature and humidity! For stability testing according to ICH - WHO - EMA - ASEAN - GMP - GLP – GCCP.



On this page, you can find all the essential technical data on the Memmert climate chamber ICHeco. Our customer relations team will be pleased to help if you want further information. If you should require a customised special solution, please contact our technical specialists at myAtmoSAFE@memmert.com.





Temperature		
Setting temperature range	-10 to +60 °C	
Working temperature range	from -10°C up to +60°C without humidity(not suitable for long-term storing at sub-zero temperatures. During permanent operation, the glass door may ice over)	
Working temperature range	from +10°C up to +60°C with humidity and/or light	
Setting accuracy temperature	0.1 °C	
Temperature sensor	2 Pt100 sensors DIN Class A in 4-wire-circuit for mutual monitoring, taking over functions in case of a error	
Humidity		
Humidity	humidity supply with distilled water from external tank by self-priming pump	
Humidification	humidification by hot steam generator	
Humidity	active humidifying and de-humidifying adjustable from 10-80 $\%$ rh with digital display of relative humidity - resolution of display 0.1 $\%$, setting accuracy 0.5 $\%$	
Control technology		
ControlCOCKPIT	TwinDISPLAY. Adaptive multifunctional digital PID-microprocessor controller with 2 high-definition TFT-colour displays.	
adjustable parameters	temperature (Celsius or Fahrenheit), fan speed, relative humidity, programme time, time zones, summertime/wintertime	
Language setting	German, English, Spanish, French, Polish, Czech, Hungarian	
Timer	Digital backwards counter with target time setting, adjustable from 1 minute to 99 days	
Function SetpointWAIT	the process time does not start until the set temperature is reached	
Calibration	three freely selectable values each, temperature/humidity/CO2	
Ventilation		
Fan	forced air circulation in working chamber adjustable from 10 to 100 % in 10 % steps	
Communication		
Documentation	programme stored in case of power failure	
Programming	AtmoCONTROL software on a USB stick for programming, managing and transferring programmes via Ethernet interface or USB port	
A		
Safety		
Temperature control	mechanical temperature limiter TB, protection class 1 according to DIN 12880 to switch off the heating approx. 10°C above nominal temperature	
Temperature control	over- and undertemperature monitor TWW, protection class 3.3 or adjustable temperature limiter TWB, protection class 2, selectable on display	
AutoSAFETY	additionally integrated over- and undertemperature protection "ASF", automatically following the setpoint value at a preset tolerance range, alarm in case of over- or undertemperature, heating is switched off in case of overtemperature, compressor in case of undertemperature	
Autodiagnostic system	integral fault diagnostics for temperature and humidity control	

Hea	ating	con	cept

Cooling	Cooling compressor with climate-neutral refrigerant CO2 (R744), GWP1	
Air jacket	air jacket heating system for gentle all-around heating	
Heating concept	no drying-up of the load caused by the cooling device due to separation of thermal jacket from interior	
Defrosting	highly efficient automatic defrosting system	

Standard equipment

Entry port	Entry port (silicone), 40 mm clear diameter, moisture tight, can be closedby a silicone stopper, standard position at the back	
Internals	2 stainless steel grid(s), electropolished	
Works calibration certificate	standard values +10 °C and +37 °C, 60 % rh at +30 °C	
Door	inner glass doors	
Door	fully insulated stainless steel doors with2-point locking (compression door lock)	

Stainless steel interior

Dimensions	$w_{(A)} \times h_{(B)} \times d_{(C)}$: 640 x 800 x 500 mm (d less 33 mm for fan)	
Volume	256 l	
Max. number of internals	9	
Max. loading of chamber	200 kg	
Max. loading per internal	20 kg	

Textured stainless steel casing

Dimensions	w _(D) x h _(E) x d _(F) : 824 x 1552 x 685 mm (d +56mm door handle)	
Installation	on lockable castors	
Housing	rear zinc-plated steel	

Electrical data

Voltage 230 V, 50 Hz Electrical load approx. 1350 W

Ambient conditions

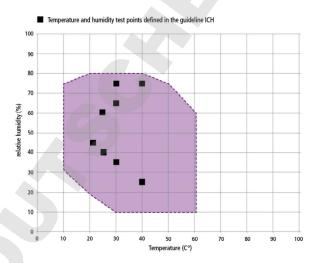
Set Up	The distance between the wall and the rear of the appliance must be at least 15 cm. The clearance from the ceiling must not be less than 20 cm and the side clearance from walls or nearby appliances must not be less than 5 cm.
Ambient temperature	15 °C to 28 °C (up to 34 °C with limited temperaturerange)
Humidity rh	max. 70 %, non-condensing
Altitude of installation	max. 2,000 m above sea level
Overvoltage category	II
Pollution degree	2

Packing/shipping data

Transport information	The appliances must be transported upright	
Customs tariff number	8419 8998	
Country of origin	Federal Republic of Germany	
WEEE-RegNo.	DE 66812464	
Dimensions approx incl. carton	w x h x d: 930 x 1760 x 930 mm	
Net weight	approx. 165 kg	
Gross weight carton	approx. 222 kg	

Temperature-humidity working range ICHeco

Not all climate chambers are the same. The humidity content of the chamber load, the ambient conditions and the respective temperature-humidity working range are decisive factors in the selection of the right appliance. In the adjacent diagram, you can see the possible temperature/humidity combinations for our climate chamber ICHeco. Within the respective temperature-humidity range, condensation-free permanent operation is possible. To which extent condensation may occur in the threshold range depends on the humidity content of the chamber load and the ambient conditions.



Temperature-humidity working range ICHeco/ICH

Standard units are safety-approved and bear the test marks

